www.mof.gov.bh

Dashboard

May 1, 2010 - Aug 17, 2010

Comparing to: Site

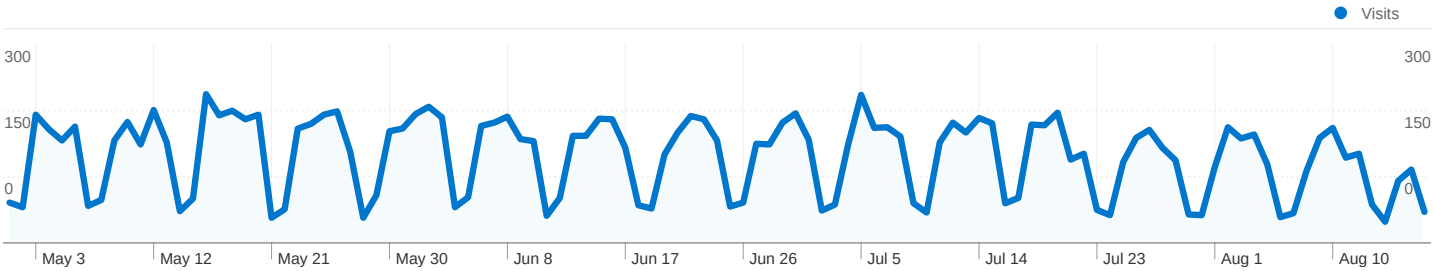

Site Usage

14,402 Visits

42.86% Bounce Rate

53,282 Pageviews

00:03:25 Avg. Time on Site

3.70 Pages/Visit

52.90% % New Visits

Visitors Overview

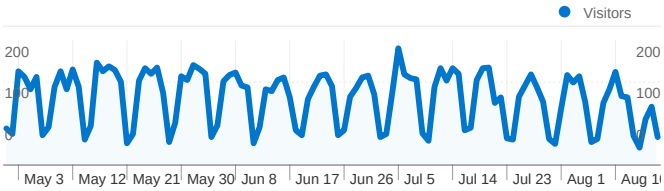

Visitors
8,403

Map Overlay

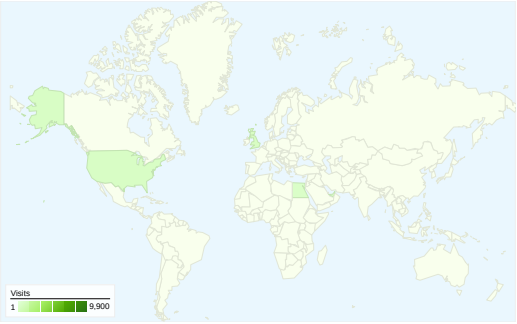

Traffic Sources Overview

- **Search Engines** 6,497.00 (45.11%)
- **Direct Traffic** 4,576.00 (31.77%)
- **Referring Sites** 3,329.00 (23.11%)

Content Overview

Pages	Pageviews	% Pageviews
/	8,424	15.81%
/arb/mofhome.asp	5,296	9.94%
/CategoryListImage.asp?cType	2,169	4.07%
/arb/CategoryListImage.asp?cT	1,585	2.97%
/arb/Categorylist.asp?cType=fm	1,399	2.63%

www.mof.gov.bh

Visitors Overview

May 1, 2010 - Aug 17, 2010
Comparing to: Site

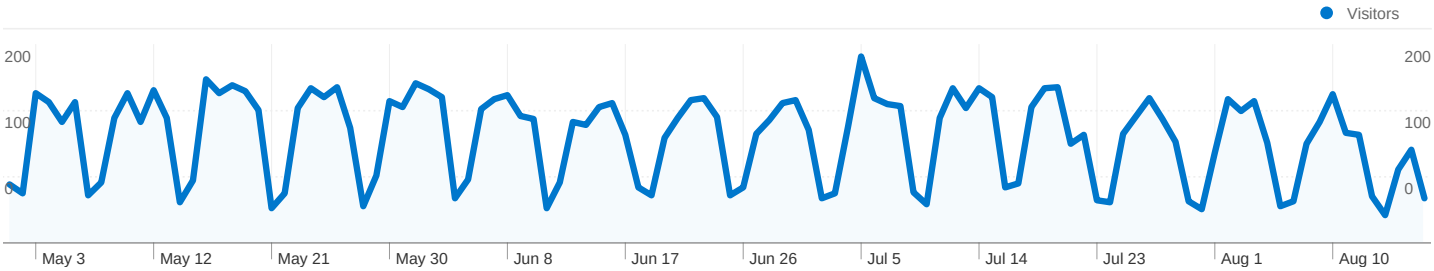

8,403 people visited this site

14,402 Visits

8,403 Absolute Unique Visitors

53,282 Pageviews

3.70 Average Pageviews

00:03:25 Time on Site

42.86% Bounce Rate

52.90% New Visits

Technical Profile

Browser	Visits	% visits
Internet Explorer	12,095	83.98%
Firefox	1,380	9.58%
Chrome	542	3.76%
Safari	256	1.78%
Opera	75	0.52%

Connection Speed	Visits	% visits
Unknown	8,908	61.85%
DSL	3,506	24.34%
T1	1,604	11.14%
Cable	218	1.51%
Dialup	118	0.82%

www.mof.gov.bh

Traffic Sources Overview

May 1, 2010 - Aug 17, 2010
Comparing to: Site

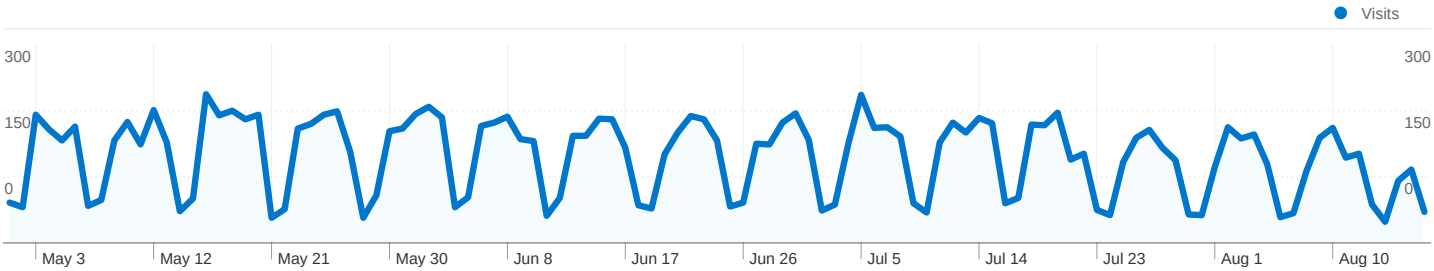

All traffic sources sent a total of 14,402 visits

31.77% Direct Traffic

23.11% Referring Sites

45.11% Search Engines

Search Engines
6,497.00 (45.11%)

Direct Traffic
4,576.00 (31.77%)

Referring Sites
3,329.00 (23.11%)

Top Traffic Sources

Sources	Visits	% visits
google (organic)	5,968	41.44%
(direct) ((none))	4,576	31.77%
bahrain.bh (referral)	826	5.74%
mofhome (referral)	667	4.63%
bing (organic)	263	1.83%

Keywords	Visits	% visits
ministry of finance bahrain	678	10.44%
وزارة المالية	547	8.42%
وزارة المالية البحرين	436	6.71%
bahrain ministry of finance	221	3.40%
ministry of finance	141	2.17%

Map Overlay

May 1, 2010 - Aug 17, 2010
Comparing to: Site

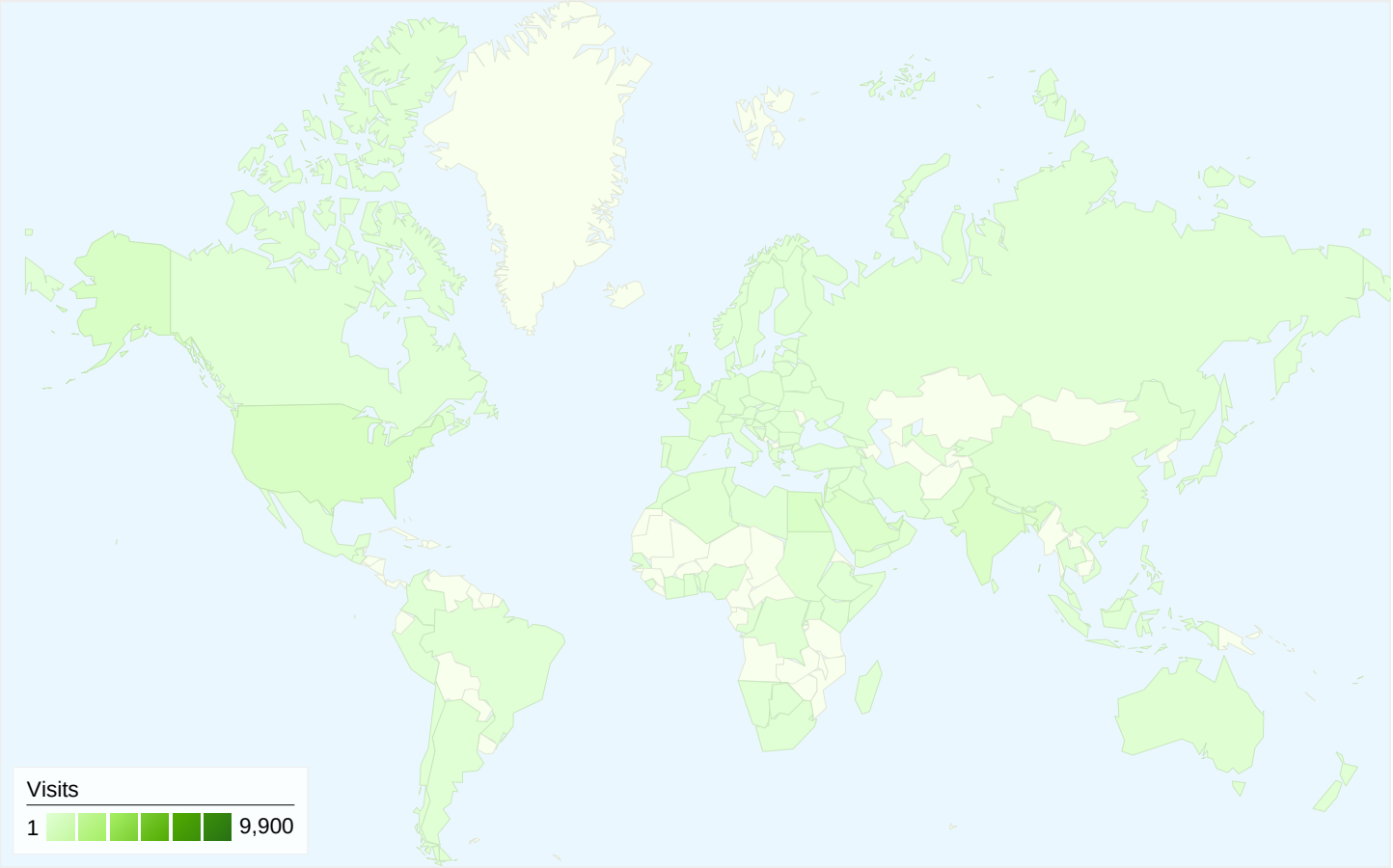

14,402 visits came from 123 countries/territories

Site Usage

Visits	Pages/Visit	Avg. Time on Site	% New Visits	Bounce Rate
14,402 % of Site Total: 99.99%	3.70 Site Avg: 3.70 (0.01%)	00:03:25 Site Avg: 00:03:25 (0.01%)	52.94% Site Avg: 52.90% (0.07%)	42.86% Site Avg: 42.86% (-0.01%)

Country/Territory	Visits	Pages/Visit	Avg. Time on Site	% New Visits	Bounce Rate
Bahrain	9,900	3.69	00:03:30	43.23%	41.73%
United Kingdom	501	4.70	00:03:55	71.46%	35.13%
United States	453	3.38	00:02:26	81.68%	47.68%
United Arab Emirates	437	3.73	00:03:06	78.95%	40.73%
Egypt	376	3.86	00:04:02	52.93%	32.45%
India	325	4.12	00:03:29	76.00%	44.62%
Saudi Arabia	317	2.61	00:02:11	84.23%	53.94%
Germany	115	3.76	00:03:41	75.65%	40.87%
Jordan	113	4.76	00:04:31	78.76%	34.51%

Kuwait	**110**	3.58	00:03:13	84.55%	44.55%
					1 - 10 of 123

www.mof.gov.bh

Content Overview

May 1, 2010 - Aug 17, 2010
Comparing to: Site

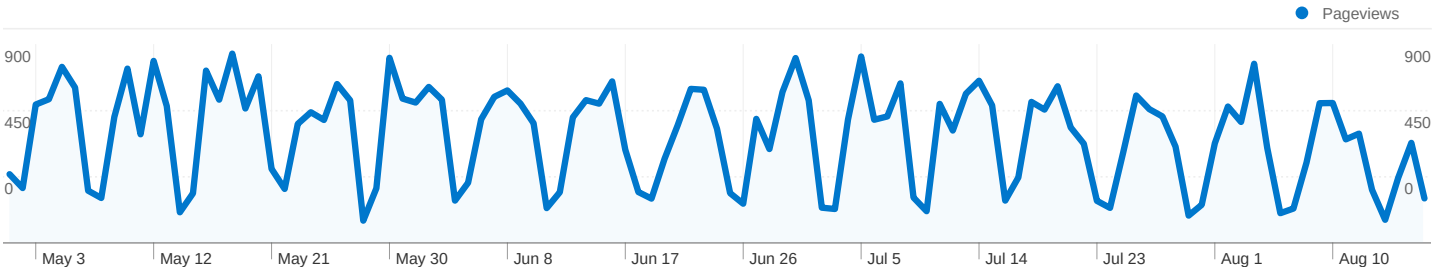

Pages on this site were viewed a total of 53,283 times

53,283 Pageviews

36,634 Unique Views

42.86% Bounce Rate

Top Content

Pages	Pageviews	% Pageviews
/	8,424	15.81%
/arb/mofhome.asp	5,296	9.94%
/CategoryListImage.asp?cType=organ	2,169	4.07%
/arb/CategoryListImage.asp?cType=organ	1,585	2.97%
/arb/Categorylist.asp?cType=fmanual	1,399	2.63%