www.mof.gov.bh

Dashboard

Oct 1, 2009 - Dec 31, 2009

Comparing to: Site

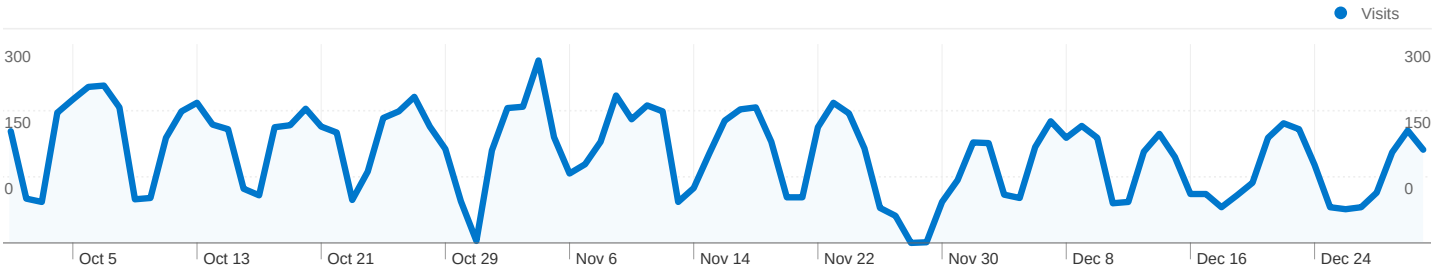

Site Usage

12,487 Visits

47.40% Bounce Rate

41,967 Pageviews

00:03:25 Avg. Time on Site

3.36 Pages/Visit

60.33% % New Visits

Visitors Overview

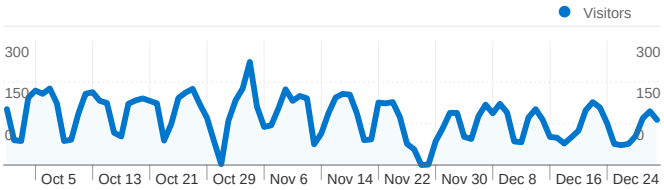

Visitors
8,214

Map Overlay

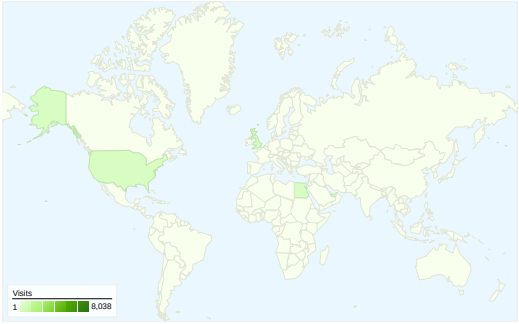

Traffic Sources Overview

- **Search Engines** 6,230.00 (49.89%)
- **Direct Traffic** 3,679.00 (29.46%)
- **Referring Sites** 2,578.00 (20.65%)

Content Overview

Pages	Pageviews	% Pageviews
/	6,444	15.35%
/arb/mofhome.asp	4,245	10.12%
/CategoryListImage.asp?cType	1,384	3.30%
/arb/Categorylist.asp?cType=fm	1,257	3.00%
/arb/CategoryListImage.asp?cT	1,228	2.93%

Goals Overview

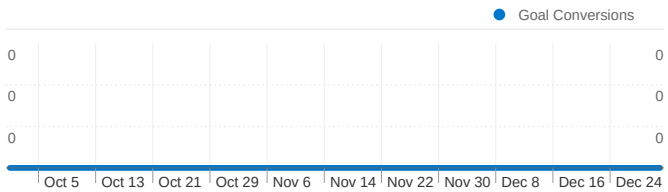

Goal Conversions

0

www.mof.gov.bh

Visitors Overview

Oct 1, 2009 - Dec 31, 2009

Comparing to: Site

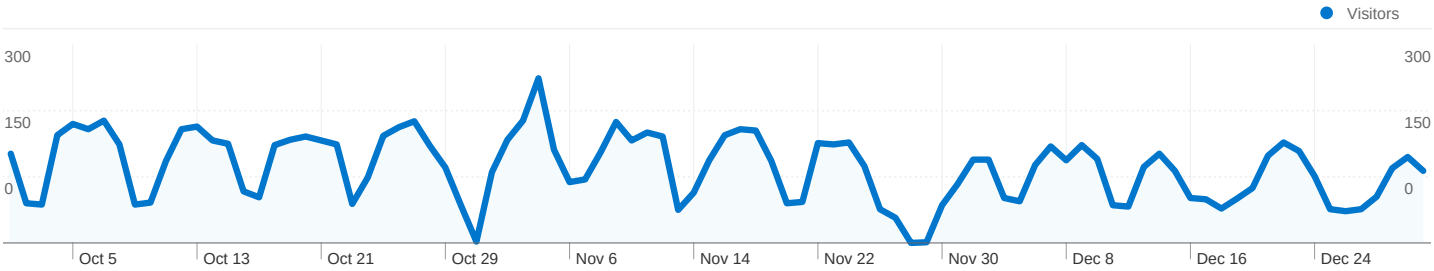

8,214 people visited this site

12,487 Visits

8,214 Absolute Unique Visitors

41,967 Pageviews

3.36 Average Pageviews

00:03:25 Time on Site

47.40% Bounce Rate

60.33% New Visits

Technical Profile

Browser	Visits	% visits
Internet Explorer	10,592	84.82%
Firefox	1,259	10.08%
Chrome	364	2.92%
Safari	167	1.34%
Opera	65	0.52%

Connection Speed	Visits	% visits
Unknown	7,805	62.51%
DSL	3,355	26.87%
T1	909	7.28%
Cable	240	1.92%
Dialup	133	1.07%

www.mof.gov.bh

Traffic Sources Overview

Oct 1, 2009 - Dec 31, 2009
Comparing to: Site

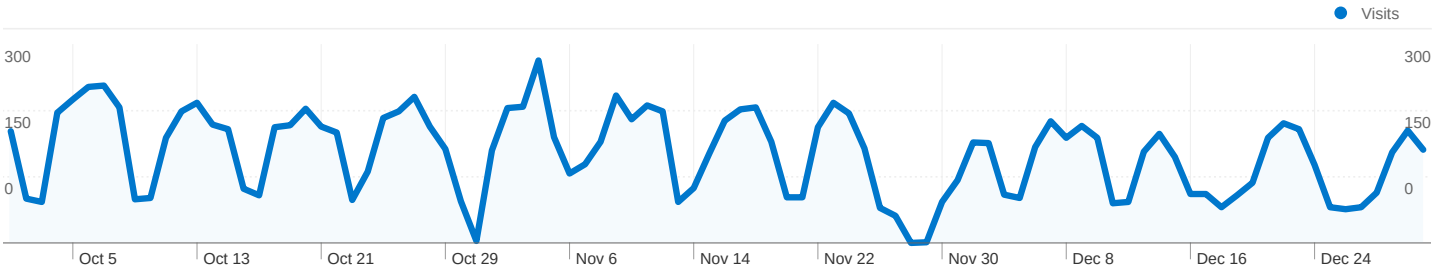

All traffic sources sent a total of 12,487 visits

29.46% Direct Traffic

20.65% Referring Sites

49.89% Search Engines

Search Engines
6,230.00 (49.89%)

Direct Traffic
3,679.00 (29.46%)

Referring Sites
2,578.00 (20.65%)

Top Traffic Sources

Sources	Visits	% visits
google (organic)	5,857	46.90%
(direct) ((none))	3,679	29.46%
bahrain.bh (referral)	773	6.19%
mofhome (referral)	420	3.36%
e.gov.bh (referral)	181	1.45%

Keywords	Visits	% visits
ministry of finance bahrain	491	7.88%
وزارة المالية	388	6.23%
وزارة المالية البحرين	349	5.60%
bahrain ministry of finance	153	2.46%
mof.gov.bh	86	1.38%

Goals Overview

Oct 1, 2009 - Dec 31, 2009
Comparing to: Site

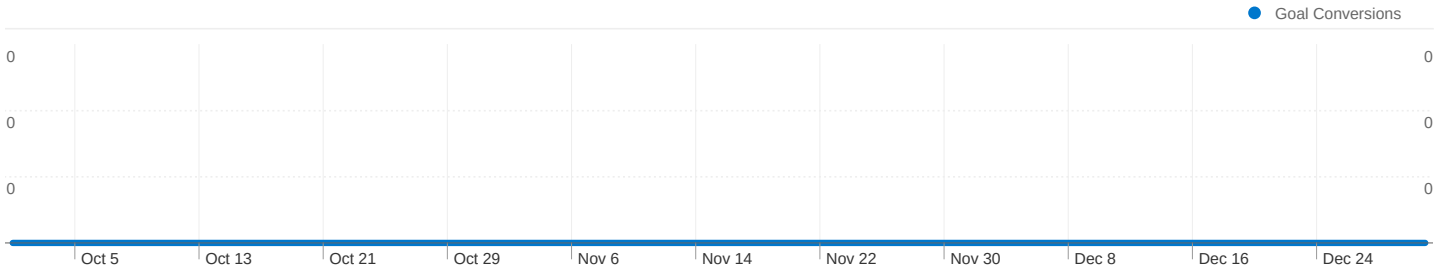

Visitors completed 0 goal conversions

0 conversions, Goal 1: Rss Feed

Goal Performance

Goal Conversion Rate

Total Goal Value

Goal Conversion Rate
0.00%

Total Goal Value
$0.00

Map Overlay

Oct 1, 2009 - Dec 31, 2009
Comparing to: Site

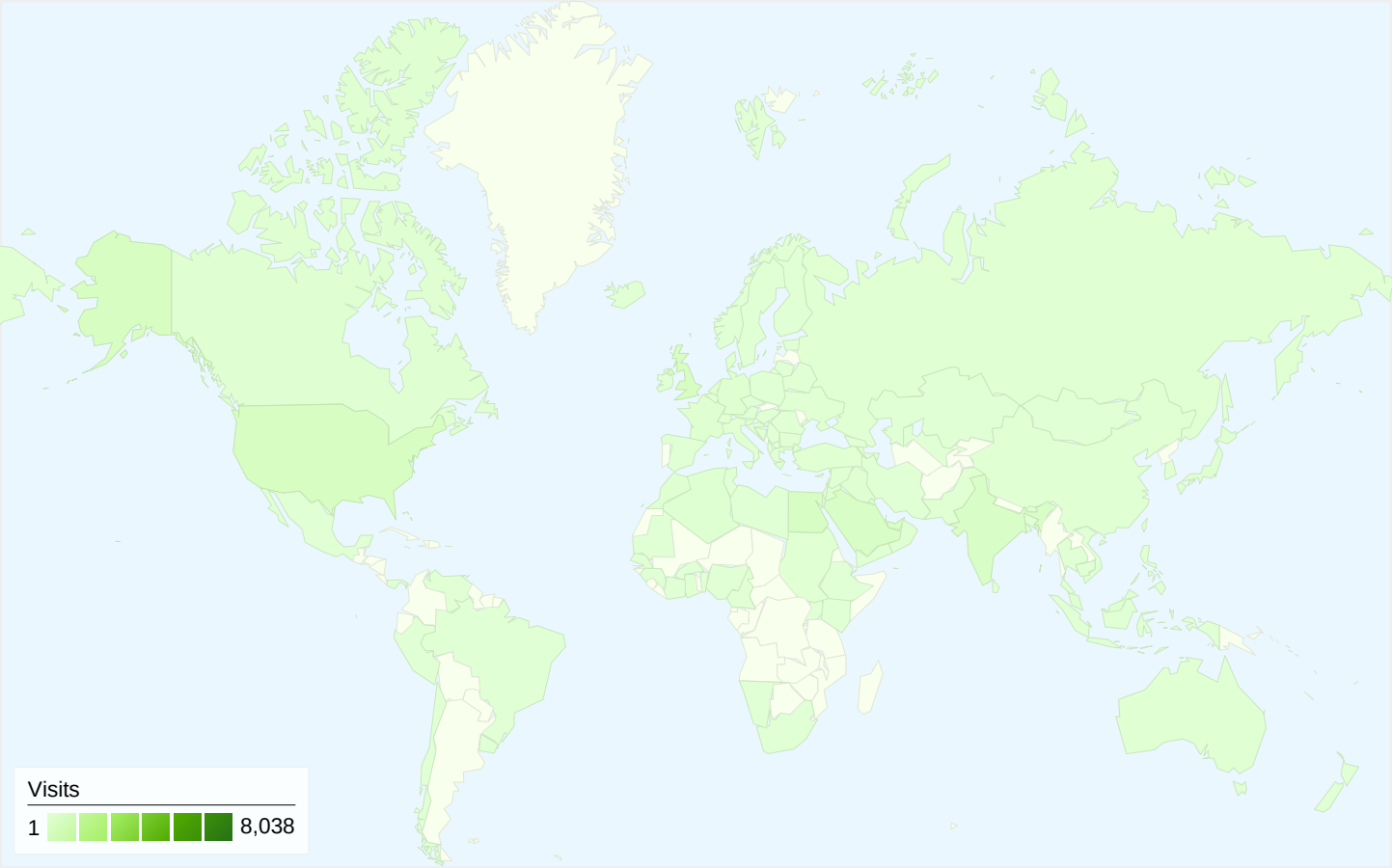

12,487 visits came from 116 countries/territories

Site Usage

Visits	Pages/Visit	Avg. Time on Site	% New Visits	Bounce Rate
12,487 % of Site Total: 100.00%	3.36 Site Avg: 3.36 (0.00%)	00:03:25 Site Avg: 00:03:25 (0.00%)	60.40% Site Avg: 60.33% (0.12%)	47.40% Site Avg: 47.40% (0.00%)

Country/Territory	Visits	Pages/Visit	Avg. Time on Site	% New Visits	Bounce Rate
Bahrain	8,038	3.47	00:03:42	49.71%	44.68%
United Kingdom	430	2.93	00:02:08	73.49%	47.21%
United States	415	3.71	00:03:15	76.87%	46.99%
Egypt	390	2.95	00:03:15	70.51%	52.31%
United Arab Emirates	367	3.47	00:03:21	83.38%	51.77%
Saudi Arabia	355	3.13	00:02:47	85.07%	55.77%
India	355	2.61	00:02:21	79.44%	58.87%
Kuwait	203	3.17	00:03:42	67.49%	55.67%
Jordan	135	3.60	00:03:00	85.93%	51.11%

Malaysia	98	4.36	00:06:34	72.45%	35.71%
					1 - 10 of 116

www.mof.gov.bh

Content Overview

Oct 1, 2009 - Dec 31, 2009

Comparing to: Site

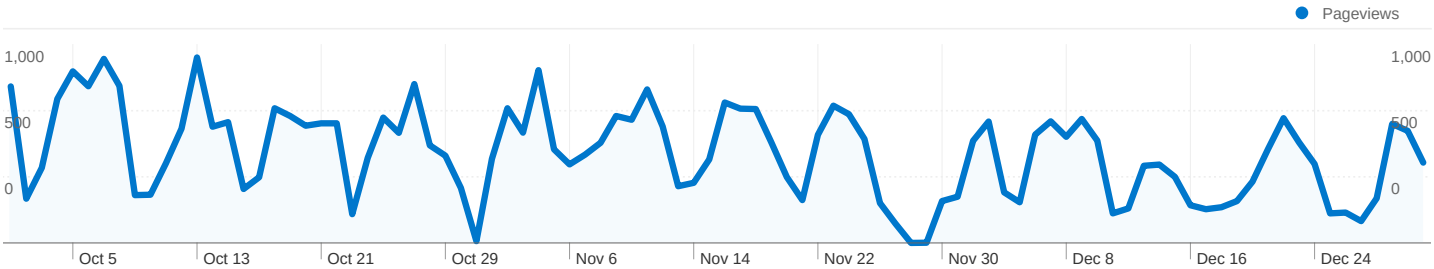

Pages on this site were viewed a total of 41,967 times

41,967 Pageviews

29,451 Unique Views

47.40% Bounce Rate

Top Content

Pages	Pageviews	% Pageviews
/	6,444	15.35%
/arb/mofhome.asp	4,245	10.12%
/CategoryListImage.asp?cType=organ	1,384	3.30%
/arb/Categorylist.asp?cType=fmanual	1,257	3.00%
/arb/CategoryListImage.asp?cType=organ	1,228	2.93%